



FOOD INSECURITY AMONG MILITARY AND VETERAN FAMILIES DURING COVID-19

Table of Contents:Food Insecurity Spectrum 2// Demographics 3// Results 5// Top 5 Reasons 8

Introduction

This survey was fielded online during the first quarter of 2021 to understand how COVID-19 impacted military and veteran families' ability to get enough food during the previous 12 months. The U.S. Department of Agriculture's Six-Item Short Form Food Security Scale was used to measure the food stability of 1,363 respondents, all of whom were connected to military life. **Results showed an increase in frequency of food insecurity as well as pandemic-related causes of food instability among participants**.

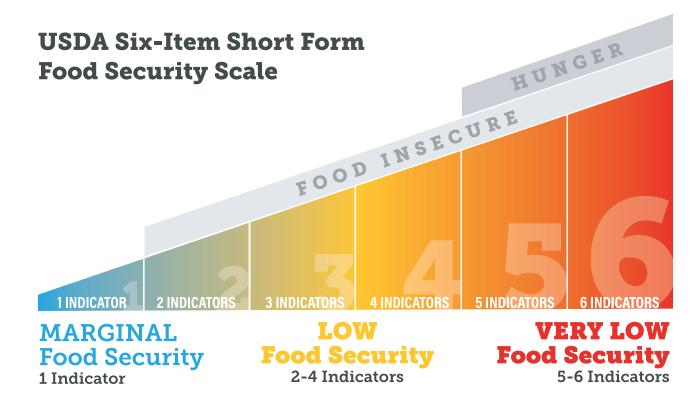






Food insecurity was measured using the USDA's Six-Item Short Form Food Security Scale.

The USDA scale uses six statements and questions to evaluate food security. When respondents answer affirmatively, it shows that they are having trouble getting enough food for their families in some way.



Food insecurity is indicated when respondents answer affirmatively to two or more items. Hunger is indicated when respondents answer affirmatively to five or more items.

"I had to quit my job so I could stay home with my children since their school is doing virtual. It has made it hard. We got a home based on dual income. Makes money for everything else very hard to come by."

-Spouse of active duty Coast Guard member

militarymeals.org

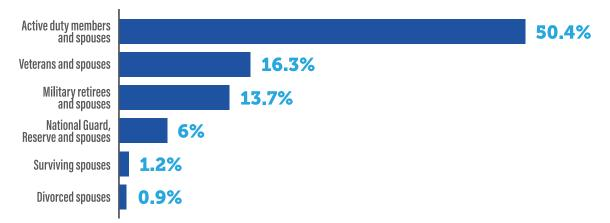




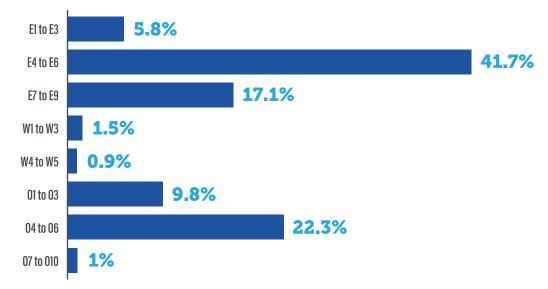
Demographics

All respondents were connected to military life.

The largest grouping of respondents was military spouses, and 75.4% of the survey respondents identified as female. The majority of veteran and military retiree families (57.8%) had served on active duty since 9/11.



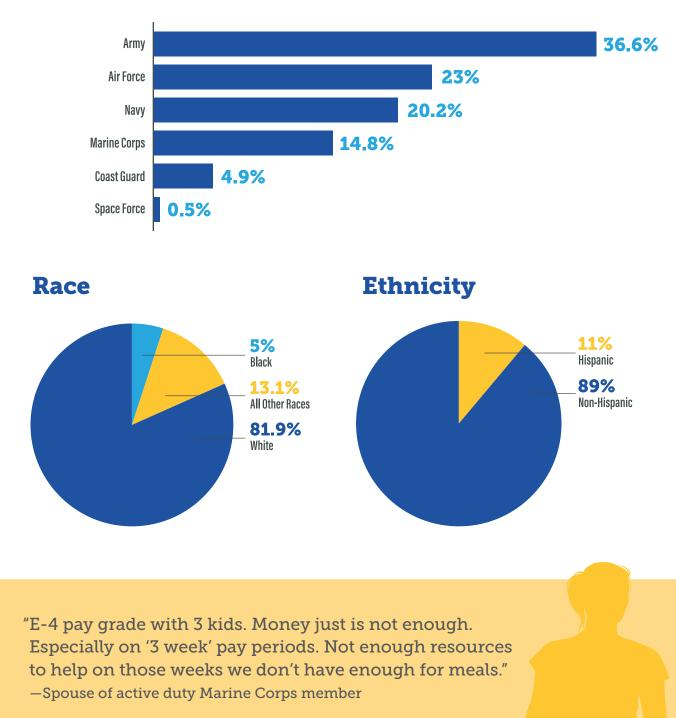
Most respondents came from the enlisted ranks, specifically E4 to E6, as is also true of today's armed forces.







The proportion of respondents from each branch of service aligns with the currently serving force.







Results

Comparison of data before and during the COVID-19 pandemic

| USDA Six-Item Short Form Food Security Scale | Winter 2021 during COVID-19 pandemic | Fall 2019 before COVID-19 pandemic |
|---|---|---------------------------------------|
| Frequency of respondents experiencing food insecurity | 1 in 5 | 1 in 8 |
| Respondents experiencing hunger | 10.5% | 7.7% |
| Respondents experiencing low food security | 9.1% | 5% |

Fall 2019 statistics are taken from MFAN's 2019 Military Family Support Programming Survey results.

Food insecurity during the COVID-19 pandemic

LESS LIKELY to experience food insecurity

COMMON FACTORS:

E7 to E9 and Officer ranks

Household size of 3 or fewer

Not having children 18 years old or younger

Attaining an associate degree or higher

MORE LIKELY to experience food insecurity COMMON FACTORS:

E1 to E6 ranks

Household size of 4 or more

Having children 18 years old or younger

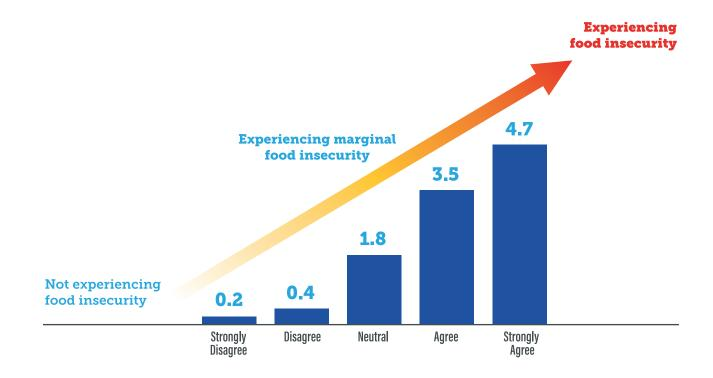
Attaining a technical, vocational, or high school diploma, or no degree





COVID-19's impact on food security

The pandemic increased the pressure for those facing food insecurity. There was a relationship between respondents' raw scores on the USDA Six-Item Short Form Food Security Scale and their agreement with the following statement: "COVID-19 has negatively impacted my ability to get enough food." Those who were experiencing more severe forms of food insecurity were more likely to strongly agree that the pandemic made it more difficult to get enough food.



"Not enough money. Not enough gas. The school is too far away to pick up meals daily. The state isn't helping. All 3 kids are virtual learning due to COVID. More meals each day means a larger grocery bill that most months we cannot afford." —Spouse of Army veteran





Seeking assistance with food insecurity

MARGINAL to LOW Food Security Less likely to seek assistance and remain without food

HUNGER More likely to get help through food pantries, family, and friends

When respondents did not have enough food for themselves or their families, nearly 30% said that they did not seek assistance. Those who did not seek assistance were more likely to be experiencing marginal or low food security.

Those experiencing hunger were more likely to say they sought support from community food bank/pantry (non-faith-based), family, and friends. Although there were fewer, some said they sought support through government programs like WIC (11.7%), Pandemic EBT (11.7%), and SNAP (7.7%).

Of those respondents who had accessed food resources in the past 12 months, their top 5 sources of assistance included:

| Family | 27.9% |
|--|-------|
| Community food bank/pantry (non-faith-based) | 25.5% |
| Free or reduced meals at school | 24.5% |
| Friends | 18.8% |
| Faith-based organization | 14.1% |

"Financially unable to stay afloat, between losing my job due to COVID and not making the money I was previously making, it put a toll on my financials." —Army National Guard/Reserve member





Top 5 reasons for difficulty in getting enough food

Among respondents experiencing marginal food security, low food security, or hunger, the following emerged as the top five reasons it has been difficult to get enough food during the COVID-19 pandemic:

